

# **PROJECT PATTERN** BARREL BAG - COVER (2/4)



# **Printing Instruction**

The pattern is designed to be printable. We took into consideration the standard printer margin for letter and A4 sized papers.

Seletct "US letter" or "A4" under paper size. Make sure portrait mode is selected.

Be sure to click "scale: 100%" to ensure that the page is going to print to scale.

## **Recommended Leather Weight**

1.6mm~2.0mm (4~5oz)

## Instruction

1. Cut two 2cm straps, mark hole locations and round off the ends.

BARREL BAG - COVER (2/4)

- 2. Transfer cover pattern into leather and cut out the piece.
- 3. Round off edges with edge beveler and punch holes.
- 4. Mark decorative groove and burnish the edges.
- 5. Punch holes on buckle straps. Repeat Step 4 to finish the edges.
- 6. Cut and skive keeper ends. Mark decorative groove, burnish the edges and glue the ends together. Stitch keeper and set aside.
- 7. Insert buckle and keeper, glue the strap ends together. Round off any rough edges with sanding stick and burnish the edges.
- 8. Mark handle location on the cover. Glue handle down (see Part 1 video for handle construction)
- 9. Punch stitching holes using Diamond Blade Stitching Awl and stitch together.
- 10. Insert rivets into hand press die and set the hardware in place.
- 11. Cover construction complete.

/ivan.leathercraft

(ivanleathercraft)

Share your projects with us using the hastag #IVANVIDEOMONDAY & by tagging @ivanleathercraft on Instagram & Facebook

COPYRIGHT © 2021 IVAN LEATHERCRAFT CO., LTD. ALL RIGHTS RESERVED

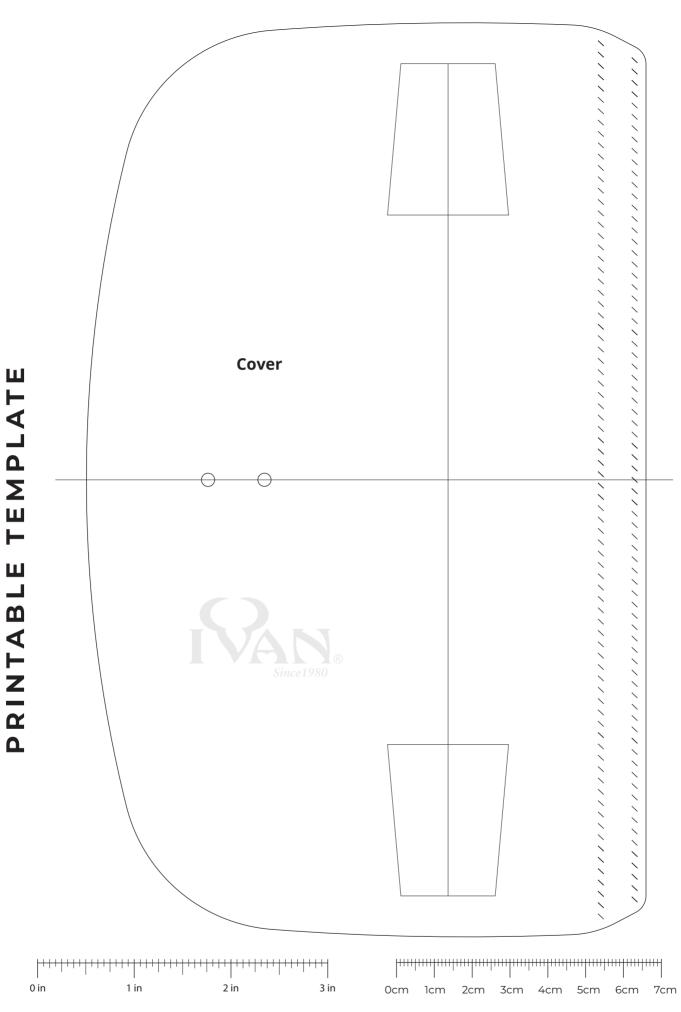


Tools & material available on www.ivan.tw

### COPYRIGHT © 2021 IVAN LEATHERCRAFT CO., LTD. ALL RIGHTS RESERVED

Share your projects with us using the hastag #IVANVIDEOMONDAY & by tagging @ivanleathercraft on Instagram & Facebook

Measure this ruler against you own to make sure the pattern is to scale.

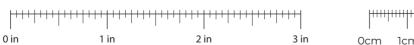


BARREL BAG - COVER (2/4)

### COPYRIGHT © 2021 IVAN LEATHERCRAFT CO., LTD. ALL RIGHTS RESERVED

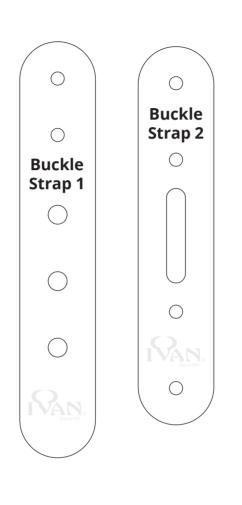
Share your projects with us using the hastag #IVANVIDEOMONDAY & by tagging @ivanleathercraft on Instagram & Facebook

Measure this ruler against you own to make sure the pattern is to scale.



ImmunitiendImmunitiendOcm1cm2cm3cm4cm5cm6cm7cm

Tools & material available on www.ivan.tw



Keeper